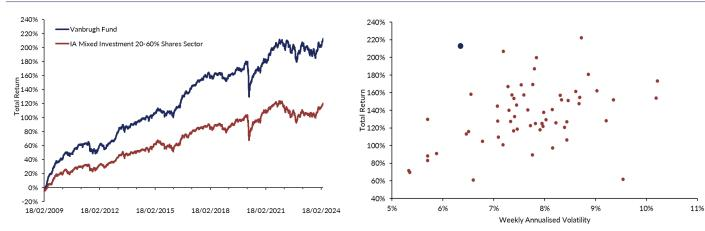




31st March 2024

The Fund's primary aim is to deliver returns, after charges, in excess of Consumer Price Index (CPI) over the medium term (defined as rolling periods of at least 3 years). To achieve this the Fund's portfolio will consist primarily of a diversified range of open and closed ended funds.

PERFORMANCE (net of all charges)



Discrete annual calendar year performance %

	YTD	2023	2022	2021	2020	2019	2018	2017	2016	2015	2014	2013	2012	2011	2010	2009*
Fund	1.8	4.6	-5.1	10.8	1.0	9.8	-3.9	10.8	13.3	3.0	5.9	12.3	12.8	-6.1	15.2	40.0
Sector	2.5	6.8	-9.5	7.2	3.5	11.8	-5.1	7.2	10.3	1.2	4.9	8.9	8.4	-1.9	8.6	19.9
Quartile in Sector	4	4	1	1	3	4	2	1	2	2	2	2	1	4	1	1

Cumulative performance % growth to last month end

	Annualised since launch	Since launch	10 years	5 years	3 years	1 year	3 months
Fund	7.8	212.8	60.5	19.7	11.0	5.5	1.8
Sector	5.4	120.6	45.3	17.2	5.3	7.7	2.5
Quartile in Sector	1	1	1	2	1	4	4

Source: FE fundinfo. All figures are presented after charges and fees plus any income credited during the period, on a total return basis, bid to bid in GBP. All information is at 31/03/2024 for the C Acc share class unless otherwise stated. C Acc share class launched 14/03/2014 so performance history extended to first share class launch date. Scatter chart data from launch on 18/02/2009. *From launch on 18/02/2009.

FUND FACTS

Launch Date: 18th February 2009 Fund Size: £249.6m

Type of Fund: OEIC UK UCITS Scheme

Sector: IA Mixed Investment 20-60% Shares

ISA Availability: Yes

Price: Available at <u>www.hawksmoorim.co.uk</u> and <u>www.apexgroup.com</u>

Historic Yield: 2.86%

XD Dates: 1st May and 1st November

Payment Dates: 30th June and 31st December

Fund Management team: left to right, Ben Mackie, Ben Conway, Daniel Lockyer and Dan Cartridge



FE fundinfo

TOP 20 HOLDINGS

	Weighting
Allianz Index-Linked Gilt	7.8%
TwentyFour Monument Bond	6.9%
Artemis UK Select	5.3%
WisdomTree Core Physical Gold	4.5%
WS Gresham House UK Multi Cap Income	4.0%
CG Dollar	3.9%
Man GLG Sterling Corporate Bond	3.0%
Ninety One Global Gold	2.6%
Polar Capital UK Value Opportunities	2.5%
VT De Lisle America	2.2%
Aberforth UK Small Companies	2.2%
Slater Growth	2.1%
Polar Capital Japan Value	2.1%
Schroder Strategic Credit	2.1%
M&G Japan Smaller Companies	2.1%
Tufton Oceanic	2.0%
Prusik Asian Equity Income (Unhedged)	2.0%
Arcus Japan	2.0%
Oakley Capital Investments	1.9%
Taylor Maritime	1.7%
Total Number of Holdings: 52	

IA Mixed Investment 20-60% Shares Sector restrictions Sterling, Euro and US Dollar: 83.8% (min. 60%) Fixed Income and Cash: 31.3% (min. 30%) Equities: 49.9% (min. 20%, max. 60%)

ALLOCATION BREAKDOWN

	Weighting
Fixed Income	30.0%
Asset Backed Debt	10.2%
Convertible Bonds	0.0%
Corporate Bonds	6.7%
Emerging Market Debt	1.4%
Sovereign Bonds	11.7%
Equities	42.6%
Asia Pacific ex-Japan Equities	4.8%
Emerging Markets Equities	0.8%
European Equities	1.6%
Global Equities	2.6%
Japanese Equities	7.5%
Precious Metal Equities	2.7%
UK Equities	20.4%
US Equities	2.2%
Real Assets / Alternatives	20.1%
Energy Storage	0.0%
Infrastructure	6.8%
Precious Metal Bullion	4.6%
Property	3.7%
Royalties	1.3%
Shipping	3.7%
Private Equity	6.0%
Cash	1.3%
Total	100.0%

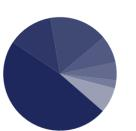
PORTFOLIO BREAKDOWN

Exposure to Investment Trusts: 27.1%

Geographic Breakdown

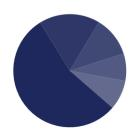
UK 48.0%

- Europe ex UK 12.9%
- North America 16.6%
- Japan 7.8%
- Asia ex Japan 5.1%
- Emerging Markets 2.3%
- Other 7.3%



Currency Breakdown

- Sterling 54.8%
- US Dollar 17.4%
- Euro 11.5%
- Japanese Yen 7.8%
- Other 8.5%



FUND INFORMATION

Investment Objective

The investment objective of the Fund is to provide capital growth and income.

Investment Policy

>

The Fund's portfolio will consist primarily of a diversified range of open and closed ended funds. The portfolio will be actively managed, with the investment manager seeking to take advantage of inefficiencies in the pricing of closed ended funds and significant movements in the financial markets. Through its investments in these collectives, the portfolio will be exposed to a range of asset classes (such as equities, bonds, property and commodities), underlying currencies, geographic spread and funds managed by a variety of fund management groups and style of investment manager.

Investment Outcome

The Fund's primary aim is to deliver returns, after charges, in excess of Consumer Price Index (CPI) over the medium term (defined as rolling periods of at least 3 years). In striving to achieve this target, the managers seek to strike the right balance between the need to generate positive real returns and preserve capital by investing in a variety of financial assets which can be volatile. The managers will seek to mitigate this volatility by ensuring a diversified portfolio of assets, each of which shares the common characteristics of a margin of safety and low intra-asset correlations. Whilst there is no yield target, the Fund will always contain an allocation to bonds and other income producing assets, so some income generation is likely.

COSTS AND CHARGES*

	B GBP	B EUR	C GBP	D GBP
Costs included in the OCF:				
Annual Management Charge (AMC)	1.00%	0.75%	0.75%	0.50%
Synthetic Costs - Open Ended Funds	0.45%	0.45%	0.45%	0.45%
Administration Costs	0.16%	0.16%	0.16%	0.16%
UCITS Ongoing Charge (OCF)	1.61%	1.36%	1.36%	1.11%
Synthetic Costs - Investment Companies	0.39%	0.39%	0.39%	0.39%
MiFID Ongoing Charge (OCF)	2.00%	1.75%	1.75%	1.50%
Minimum Investment Amount	£5,000	€5,000	£2,000,000^	£30,000,000
Platform Availability	No	Yes	Yes	Yes

See 'Explaining the OCF' document for more details.

*As at 31/10/2023.

^ Waived on all platforms.

SHARE CLASS IDENTIFIERS

_	B Income	B Accumulation	B Accumulation EUR	C Income	C Accumulation	D Income	D Accumulation
Sedol	B62HV74	B55LY99	B908471	BJ4GVR0	BJ4GVQ9	BJ4GVT2	BJ4GVS1
ISIN	GB00B62HV744	GB00B55LY991	GB00B9084716	GB00BJ4GVR00	GB00BJ4GVQ92	GB00BJ4GVT24	GB00BJ4GVS17

PLATFORM AVAILABILITY

7IM, Aegon, AJ Bell Investcentre, Allfunds, Allianz Life, Ascentric, Aviva, Canada Life International, Chelsea Fundstore, Elevate, Embark, Fidelity, Fundament, FundsNetwork, Hargreaves Lansdown, Interactive Investor, James Hay, L&G International, La Mondiale, Lombard, Moventum, Novia, Novia Global, Nucleus, Parmenion, Pershing Nexus, Pictet, Prudential International, Quilter, Quilter Ireland, Quilter Isle of Man, Seb Life International, Standard Life, Transact, True Potential, Utmost Wealth Solutions, Zurich.

DEFINITIONS

Administration Costs	Including charges of the Authorised Corporate Director, Administrator, Depositary etc.
Annual Management Charge	The only fee that Hawksmoor receive for the management of the Funds.
Bonds	Debt issued by a company (corporate) or government (sovereign) in order to raise money.
Equities	Shares in a company.
Historic Yield	The last two biannual dividends divided by the month end price.
OCF	The Ongoing Charge Figure (OCF) is the estimated annual charge for investing in a Fund.
OEIC	An Open-Ended Investment Company is a type of investment vehicle that can vary in size and invests in other companies or funds.
Payment Date	The date on which investors in the Income share class receive income payments.
Real Assets	'Physical or intellectual property' assets where the value is expected to keep pace with inflation, such as property, ships or precious metal bullion.
Synthetic Costs - Investment Companies	These "costs" impact the NAV of the investment company but not the price paid (the share price). Hawksmoor have been campaigning for these "costs" to be relabelled and excluded from MIFID costs.
Synthetic Costs - Open Ended Funds	The charges of the underlying Open Ended Fund holdings.
XD Date	The date on which all share classes no longer come attached with the right to receive the income accumulated by the Fund since the last XD date.

RATINGS AND AWARDS



CONTACT INFORMATION

David Chapman Business Development Manager david.chapman@hawksmoorfm.co.uk 07384 114953



www.hawksmoorim.co.uk

Authorised Corporate Director:

Apex Fund Services UK Ltd, Hamilton Centre, Rodney Way, Chelmsford, Essex, CM1 3BY

Dealing Line: 0345 026 4283

IMPORTANT INFORMATION

This document is issued by Hawksmoor Fund Managers which is a trading name of Hawksmoor Investment Management ("Hawksmoor"), the investment manager of the MI Hawksmoor Vanbrugh Fund ("Fund"). Hawksmoor is authorised and regulated by the Financial Conduct Authority. Hawksmoor's registered office is 2nd Floor Stratus House, Emperor Way, Exeter Business Park, Exeter, Devon EX1 3QS. Company Number: 6307442. The Fund's Authorised Corporate Director, Apex Fundrock Ltd ("Apex Fundrock") is also authorised and regulated by the Financial Conduct Authority. This document does not constitute an offer or invitation to any person, nor should its content be interpreted as investment or tax advice for which you should consult your financial adviser and/or accountant. The information and opinions it contains have been compiled or arrived at from sources believed to be reliable at the time and are given in good faith, but no representation is made as to their accuracy, completeness or correctness. Hawksmoor, its directors, officers, employees and their associates may have a holding in the Fund. Any opinion expressed in this document, whether in general or both on the performance of individual securities and in a wider economic context, represents the views of Hawksmoor at the time of preparation and may be subject to change. Past performance is not a guide to future performance. The value of an investment and any income from it can fall as well as rise as a result of market and currency fluctuations. You may not get back the amount you originally invested.

Please read the Prospectus and the relevant version of the Key Investor Information Document ("KIID") which can be found on our website <u>www.hawksmoorim.co.uk</u> before making an investment. All information referred herein is at 31/03/2024 for the C Acc share class unless otherwise stated. C Acc share class launched 14/03/2014 so performance history extended to first share class launch date.