QUARTERLY REPORT Q4 2019



THE MI HAWKSMOOR GLOBAL OPPORTUNITIES FUND

The one-stop investment solution to maximise long-term real returns.



INVESTMENT OUTCOME

The Global Opportunities Fund's primary aim is to deliver returns, after charges, in excess of general markets over the long term (defined as rolling periods of 5+ years). In order to achieve this, the managers will invest in a variety of financial assets, using collectives to invest in long term structural growth themes, together with exploiting inefficiencies in the closed-ended sector - i.e. investment trusts trading at a discount. The portfolio will be fully invested and, whilst diversified, it will have a minimum exposure to equities of 60%. It is therefore likely that investors will see fluctuation in the value of their investment over the short term, so they need to share the managers' long term perspective in order to increase the likelihood of superior long term total returns.

INTRODUCTION



Contents

Page 3. Market Performance Page 4. Fund Performance Charts Page 5. Fund Performance by Holding Page 6. Portfolio Activity Page 7. Portfolio Holdings Page 8. Thought of the Quarter - 2019: Why Bother with Fundamentals?

Our Team

Daniel Lockyer Senior Fund Manager

Financial Express aggregated track record of 14+ years running retail funds – outperformed peer group by 47%, returning 141% versus 94% (13/01/2005 to 31/12/2019)

Ben Conway Senior Fund Manager

Financial Express aggregated track record of 5+ years running retail funds – outperformed peer group by 9%, returning 48% versus 94% (01/01/2014 to 31/12/2019)

Ben Mackie Fund Manager

Dan Cartridge Assistant Fund Manager

Richard Scott Advisor

Hannah Isaac Head of Fund Operations

David Chapman Business Development Manager

Charlotte Sternberg Team Assistant

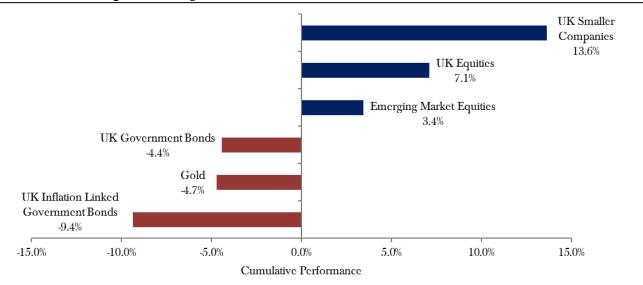


Left to right: David Chapman, Dan Cartridge, Ben Mackie, Ben Conway, Daniel Lockyer, Hannah Isaac

MARKET PERFORMANCE



Top and bottom three performing asset classes



UK Smaller Companies - IA UK Smaller Companies, UK Equities - IA UK All Companies, Emerging Market Equities - IA Global Emerging Markets, UK Government Bonds - IA Gilts, Gold - WisdomTree Physical Gold, UK Inflation Linked Government Bonds - IA UK Index Linked Gilts

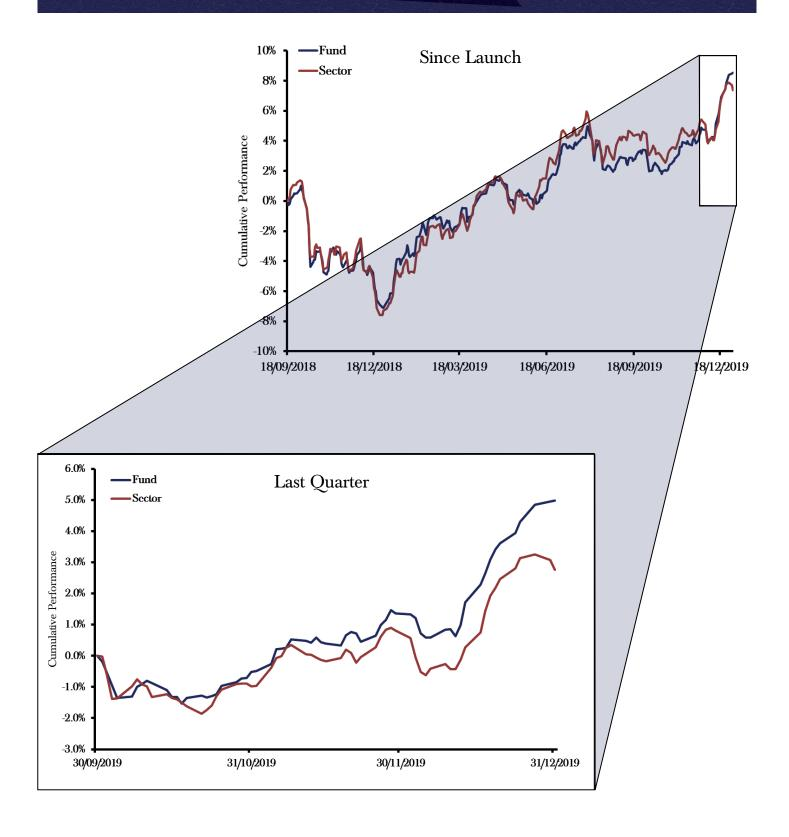
Commentary

The final quarter of 2019 proved to be a strong one for equity investors as two long-standing geopolitical risks took steps toward positive resolutions during the period. The biggest of these steps was experienced in the UK. Boris Johnson comprehensively won the first UK general election held in December since 1923, securing an 80 seat majority in the House of Commons that allows him to carry out his election promise of 'getting Brexit done'. Sterling rallied and UK equities soared on the back of the result, in part enjoying a Jeremy Corbyn relief rally as Labour's headline grabbing confiscatory manifesto was quashed with Corbyn declaring that he would not be leading the Labour government into any future general elections. Smaller domestically oriented UK stocks enjoyed a very strong bounce, rapidly closing the valuation gap that had opened between domestic revenue earning companies and international revenue earners since the referendum vote to leave the EU in 2016. Despite the valuation gap closing within the UK equity market, UK equities continue to offer compelling value relative to international stocks. UK real estate investment trusts also rallied, seeing discounts narrow and in some cases premiums open up. Anecdotal evidence since the election result suggests property transaction volumes are picking up, which should provide investors with enhanced confidence in the net asset value of property trusts.

Markets were also buoyed by Donald Trump's declaration that there would be a 'phase one' trade agreement signed on the 15th January between the US and China, and that negotiations on 'phase two' would begin in earnest. Meanwhile, the US Federal Reserve (Fed) was forced to inject hundreds of billions of dollars into the overnight repurchase (repo) market after the short term repo rate spiked to 10% amid a shortage of liquidity in the financial system. The injection has been dubbed 'not QE4', but has seen the Fed's balance sheet rapidly expand. Government bond yields backed up as UK election promises to boost infrastructure spending suggest that the new government will need to borrow large sums, whilst Trump is also likely to push a populist spending agenda in the run up to the US presidential election in November 2020. Perceived safe havens generally struggled as the risk-on mood took hold, one example being the fall in the gold price over the quarter. Though the fortunes of gold began to improve again into the year end with the precious metal and related mining equities rallying strongly into the new year.

GLOBAL OPPORTUNITIES FUND PERFORMANCE





GLOBAL OPPORTUNITIES FUND PERFORMANCE



Performance history

Cumulative pe	erformance % gr	owth to last mont	th end		
	Annualised since launch	Since launch	1 year	3 months	Annualised volatility since launch
Fund	6.6	8.5	16.4	5.0	7.5
Sector	5.7	7.4	15.7	2.8	7.8
Quartile in Sector	2	2	2	1	2

Commentary

Unsurprisingly, given the strong rally in UK stocks on the back of the Conservative's victory in the general election, several of the biggest contributors to performance during the quarter were UK equity funds with the 4.5%* position in **Polar Capital UK Value Opportunities (+14.2%)**, the 2.1% position in **Strategic Equity Capital (+12.4%)** and the 4.7% position in **Man GLG Undervalued Assets (+9.2%)** all up strongly. The best performing fund in the portfolio was the 1.7% position in **Artemis Alpha Trust (+24.5%)**, followed closely by the 1.5% holding in **Aberforth Smaller Companies Trust (+23.6%)**. In addition to the strong underlying performance of the portfolios, both benefitted from a narrowing in the discounts with Artemis Alpha moving from -20% to -15%, and Aberforth from -10% to -3%. Following the sharp rerating close to par, we sold our position in Aberforth early in the new year and reinvested in open ended funds that are not exposed to discount risk. However, for Artemis Alpha the uptick in fund performance combined with a continuation vote scheduled for 2021 provides the foundation for further discount narrowing, and with many UK focused investment trusts moving to a premium in the aftermath of the election result the trust continues to offer attractive value.

Private equity trusts contributed strongly to performance. Global Opportunities' 5.1% and largest position in **Oakley Capital (+18.6%)** performed well, with the NAV boosted over 8% during the period following the disposal of one of the underlying investments. The trust continues to trade on an anomalously wide 20% discount when compared with peers such as **HG Capital (+12.0%, 1.1% position)**, which trades on a 3% premium. In November, we reduced HG Capital on a premium and with the underlying portfolio valuation having re-rated this year, in favour of increasing Oakley Capital on a c.25% discount. This switch worked well, with Oakley subsequently up 21% and HG up 7%.

Healthcare has suffered a volatile ride in recent months with candidates such as Elizabeth Warren pushing for broad based healthcare reform as part of their US presidential election campaigning. Volatility in healthcare is a theme that has played out in the run up to all recent presidential elections, and historically this creates good opportunities to buy into quality healthcare companies that have been indiscriminately sold off amid weak sentiment. During the period, the betting odds of Elizabeth Warren winning the Democratic Primary, which would enable her to run against Trump in 2020, fell markedly, and boosted healthcare stocks. This proved a boon for Global Opportunities' 1.7% holding in **Polar Capital Biotechnology (+19.5%)** and 2.8% holding in **BB Healthcare (+12.3%)**.

Performance detractors were driven by currency moves with sterling rallying in the lead up to and on the back of the UK general election. Sterling strengthened 7.3% against the US dollar, 7.7% against the Japanese yen and 4.6% against the euro. **Prusik Asia (-4.7%)** had a weak period as its 16% exposure to Vietnam detracted from returns, despite no fundamental reason for the share price weakness. The portfolio is cheap in both absolute and relative terms and we took advantage of the weakness to increase our holding from 1.7% to 2.3% over the quarter.

⁵ Source: FE Analytics GBP total return 30/09/2019 to 31/12/2019. *Holding size throughout reflects average of month end weights at end October, November and December unless otherwise specified.

GLOBAL OPPORTUNITIES FUND ACTIVITY



By holding

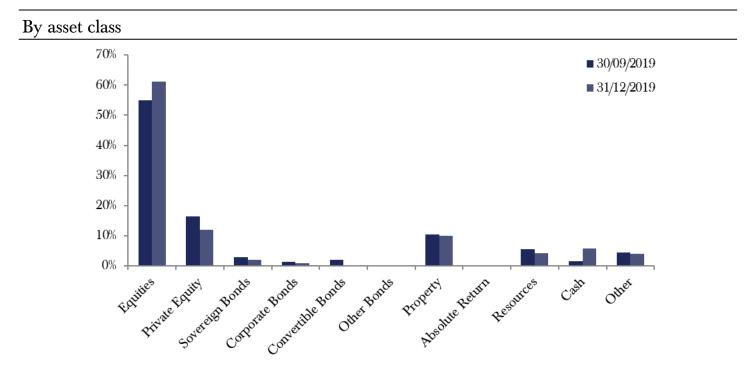
Purchases/Increases:

- Crux UK Special Situations
- Fidelity Global Dividend
- Hipgnosis Songs
- Miton Global Opportunities
- Polar Capital Global Insurance

Disposals/Reductions:

- Downing Strategic Micro Cap Trust
- Gabelli Value Plus
- Odey Swan
- Pantheon International
- Polar Capital Global Convertibles
- Standard Life Private Equity Trust

We reduced Global Opportunities' positions in more defensive funds with the sales of Odey Swan and Polar Capital Global Convertibles to facilitate increases in funds that provide exposure to attractive long term themes. We introduced a position in Polar Capital Global Insurance. The insurance pricing environment has been steadily improving with a strong year in 2019, and this trend is expected to continue into the new year, enhancing the fundamental support for the underlying portfolio which currently trades on an undemanding valuation. We also introduced Fidelity Global Dividend and Crux UK Special Situations. Crux is run by Richard Penny, a manager with a very strong long term record whose move to Crux has allowed him to establish and run UK Special Situations, a multi-cap fund skewed towards smaller companies and focussed on his best stock ideas. With strong competition for capital within the Fund, we sold our positions in Pantheon International and Standard Life Private Equity Trust. We initiated a position in Miton Global Opportunities on an attractive discount and introduce Hipgnosis Songs. Hipgnosis pays an attractive level of income from the royalty streams from thousands of songs, whose revenues are benefitting from the growth in streaming services. Gabelli Value Plus was sold after the discount narrowed materially on the back of largest shareholder Investec issuing an open letter to the board demanding a continuation vote. After being tipped in a paper post the UK election, the discount on Downing Strategic Micro Cap Trust closed significantly and we took the opportunity to sell our position.



This chart calculates the asset breakdown on a look through basis of the underlying holdings, therefore there may be differences in the breakdown shown here and on the pie chart on page 7.

GLOBAL OPPORTUNITIES FUND HOLDINGS



Equities 80%

Aberforth Smaller Companies Trust Artemis Alpha Trust Artemis Global Select Ashoka India Equity Aubrey Global Emerging Markets Opportunities Augmentum Fintech **BB** Healthcare BlackRock Frontiers Blue Whale Growth **Crux UK Special Solutions** Fidelity Asia Pacific Opportunities Fidelity Global Dividend Geiger Counter **Golden Prospect** HG Capital Trust Hipgnosis Songs **ICG** Enterprise Trust India Capital Growth Jupiter Japan Income Man GLG Undervalued Assets Merian Chrysalis Merian Gold & Silver Milton Global Opportunities Mobius Investment Trust **Oakley Capital Investments** Polar Capital Biotechnology Polar Capital Global Insurance Polar Capital Japan Value Polar Capital UK Value Opportunities Princess Private Equity Prusik Asia River & Mercantile UK Micro Cap Schroder Global Recovery ScotGems Strategic Equity Capital

Cash 5%

Property 11% AEW UK Long Lease REIT AEW UK REIT Civitas Social Housing REIT Phoenix Spree Deutschland Tufton Oceanic Assets Urban Logistics REIT

> Bonds 3% M&G Emerging Markets Bond RDL Realisation Multi-Asset 1% Henderson Alternative Strategies

Each fund has been allocated to an asset class for this pie chart, therefore there may be differences in the breakdown shown here and on the asset allocation chart on page 6.

2019: WHY BOTHER WITH FUNDAMENTALS?




In managing the three Hawksmoor Funds we are guided by the simple and overriding objective of growing the value of our client's wealth over time, once adjusted for inflation and all costs. In this regard 2019 has been a good year with our more cautious Vanbrugh Fund delivering a nominal net return of 9.8%, which is broadly in line with its annualised return since launch. The Distribution and Global Opportunities Funds returned 11.0% and 16.4% respectively.

In constructing portfolios we are entirely benchmark agnostic and are not influenced by how peers are positioned as we don't believe either would help in achieving the core goal described above. We are aware however, that some of our investors will compare our Fund's performance with that of other multi-asset funds and recognise that 2019 in relative terms was difficult, with both Vanbrugh and Distribution finishing the year in the bottom quartile of their respective IA sectors. The turning of a New Year often inspires a little retrospection and as such this article seeks to explain some of the factors behind the underperformance and why we retain conviction in our current portfolio positioning.

2019 was a remarkable year for global financial markets with practically all major asset classes delivering positive returns. The Morningstar US Market index of US equities, for example, was up 26% in sterling terms, an outsized return in any year but all the more incredible given the maturity of the market cycle and elevated starting valuations. US equities look expensive on a host of metrics with one of our favoured measures (the sector neutral cyclically adjusted price earnings ratio) trading well above its long run average. In the face of deteriorating expectations for corporate earnings growth, the anatomy of the US equity rally is troubling with 2019 returns almost exclusively driven by multiple expansion.



Fig1: ASR sector neutral cyclically adjusted price earnings ratio (current market price divided by the average of the past ten years of earnings, adjusted for inflation) Source: Absolute Return Strategy, 04/11/2019



Elsewhere, investors in lower risk 10 year UK government debt netted a healthy total return of 7.5% despite the bond offering a paltry yield of just 1.2% at the start of 2019. Even more incredible were the huge swathes of the global bond market which ended the year trading with negative nominal yields, a development symptomatic of the distorting effects of unconventional and highly accommodative monetary policy from the world's central banks.

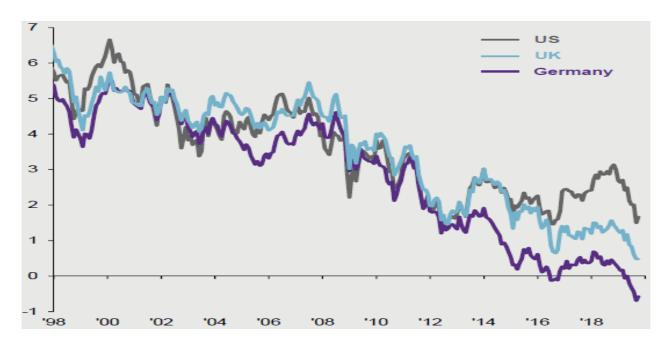


Fig2: US, German & UK nominal 10 year government bond yields grinding lower and close to historic lows Source: JPM Guide to the Markets, 30/09/2019

2019 it seems then, was a year when fundamentals did not matter. The valuations of already expensive US growth stocks became even more demanding and the already painfully low gross redemption yields offered by high quality bonds headed further south. In the context of our valuation driven process, this proved to be a difficult environment for us. Whilst not complacent about underperforming the peer group we have, however, been vehement in ensuring that we stick to our investment principles and that we adhere to our disciplined approach of constructing well diversified portfolios of cheap assets that possess a margin of safety. We accept that valuation is a poor market timing tool but also retain conviction that it is the most important determinant of future long term returns and similarly believe that the best way of reducing the probability of a permanent loss of capital is to avoid overpaying for an asset. These core beliefs combined with our unconstrained approach to asset allocation mean we have refused to chase unequivocally expensive assets, resulting in minimal exposure to US equities and long duration bonds which in 2019 led markets higher. Avoiding these types of assets contributed to short term underperformance but owning them would, to our mind, expose our investors to unacceptable risks.

As a result of our process, our portfolios will often look very different to the peer group and this is especially true at mature stages of the cycle when valuations tend to become extended. We are happy to leave some parties early,



especially when there are more interesting, less crowded places to go. Within major markets we have been able to identify some pockets of value and have targeted allocations to UK, Japanese and emerging market equities as well as emerging market debt. Overall however, exposure to traditional equities and bond markets is almost as low as it has ever been in the Funds' history. The corollary of this is a higher allocation to more idiosyncratic risk and investments that exhibit limited correlation to mainstream financial markets. These include investment trusts investing in private equity, direct loans, ships, song royalties and niche areas of the property market. Most of these investments have performed admirably but on the whole have inevitably failed to keep up with exuberant equity markets.

Both Vanbrugh and Distribution exhibit significantly lower volatility than their sector averages and historically have tended to outperform peers on the downside, owing in large part to our margin of safety focused process and the highly diversified nature of the portfolios we construct. 2019 was no different with Vanbrugh in particular, delivering positive relative returns (versus its IA sector) during the rapid equity market sell-off of the late summer. Pleasingly the funds also did well in the final quarter of the year, a period in which general markets delivered positive returns, with the allocation to cheap UK equities and Real Estate Investment Trusts, which re-rated in the aftermath of the general election, driving outperformance.

Should the 'melt-up' in markets persist we will stick to our principles and it is likely that we will endure another period of relative underperformance. Equally we would expect to deliver good risk adjusted absolute returns in such an environment. Exactly what happens over the course of the coming year is impossible to say, but we do observe that the cycle is mature and that heightened economic and political risks do not appear to be reflected in the prices of many assets. Against this backdrop our more cautious positioning seems prudent and we are sure that one day valuations will matter again. In the meantime we remain enthused by the opportunity offered by many of our more idiosyncratic investments and continue to adopt a highly selective approach to mainstream equity and bond markets.

Ben Mackie Fund Manager



CONTACT INFORMATION

For further information on any of our Funds or Services, or to arrange a meeting with a Fund Manager, please contact us on the details below:

David Chapman - Business Development Manager Email: david.chapman@hawksmoorfm.co.uk Phone: 07384 114953 Website: www.hawksmoorim.co.uk

IMPORTANT INFORMATION

This document is issued by Hawksmoor Fund Managers which is a trading name of Hawksmoor Investment Management ("Hawksmoor"), the investment manager of the MI Hawksmoor Global Opportunities Fund ("Fund"). Hawksmoor is authorised and regulated by the Financial Conduct Authority. Hawksmoor's registered office is 2nd Floor Stratus House, Emperor Way, Exeter Business Park, Exeter, Devon, EX1 3QS. The Fund's Authorised Corporate Director, Maitland International Services Ltd ("Maitland") is also authorised and regulated by the Financial Conduct Authority. This document does not constitute an offer or invitation to any person, nor should its content be interpreted as investment or tax advice for which you should consult your financial advisor and/or accountant. The information and opinions it contains have been compiled or arrived at from sources believed to be reliable at the time and are given in good faith, but no representation is made as to their accuracy, completeness or correctness. Hawksmoor, its directors, officers, employees and their associates may have a holding in the Fund. Any opinion expressed in this document, whether in general or both on the performance of individual securities and in a wider economic context, represents the views of Hawksmoor at the time of preparation and may be subject to change. Past performance is not a guide to future performance. The value of an investment and any income from it can fall as well as rise as a result of market and currency fluctuations. You may not get back the amount you originally invested. Please read the Prospectus and the relevant version of the Key investor Information Document ("KIID") which can be found on our website www.hawksmoorim.co.uk before making an investment. All information is at 31/12/2019 for the C Acc share class unless otherwise stated. HA3632